
Republic Plaza Shopping Center on Route 110

www.breslinrealty.com



Republic Plaza Shopping Center on Route 110

www.breslinrealty.com



SITE INFO

LOCATION

923 Broadhollow Road (Rte 110) Farmingdale, NY

AVAILABLE

Call for Details

REPUBLIC PLAZA GLA

± 255,000 Square Feet

TRAFFIC

54,000 total average vehicles per day

ANCHOR TENANT

Walmart Supercenter (± 220,000 SF)

CO-TENANTS

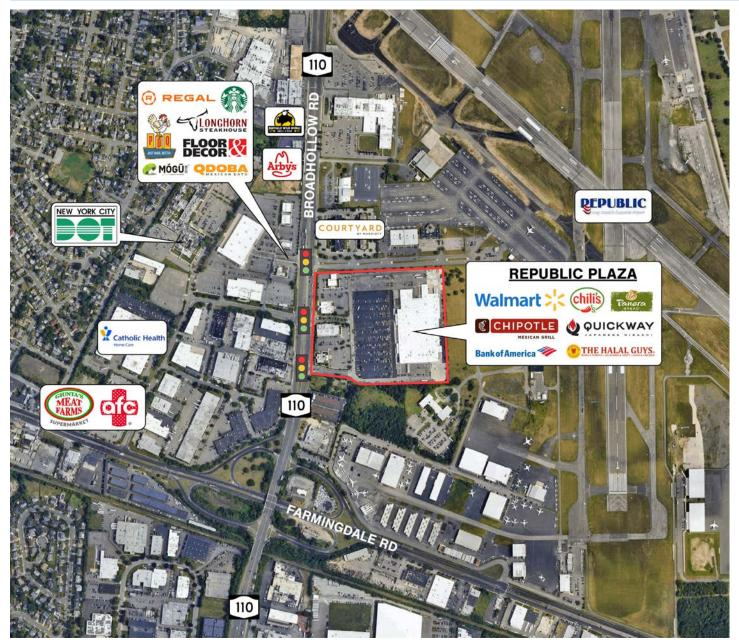
Chili's, Panera Bread, Chipotle, Halal Guys, Quickway Hibachi, Burger Village, Bank of America, AAA, new restaurant coming soon

PRICE UPON REQUEST



Republic Plaza Shopping Center on Route 110

www.breslinrealty.com



AREA INFO

- Republic Plaza is one of the trade area's last development projects to afford national retailers the opportunity to penetrate one of Long Island's most dense trade areas
- The center fronts the major North/ South corridor of Route 110, with immediate access to Route 109 & Southern State Parkway
- Located directly next to Republic Airport
- Several successful restaurants are located within Republic Plaza, including Chili's, Panera Bread, Chipotle Mexican Grill, The Halal Guys, Burger Village, and Quickway Hibachi
- Located in the heart of Nassau County, which has the highest median household income in the state of NY, and the 12th-highest in the country.



Contact Robert Delavale | rdelavale@breslinrealty.com | 516-741-7400 ext. 230

Republic Plaza Shopping Center on Route 110

www.breslinrealty.com

Co-Tenants at Republic Plaza Include:







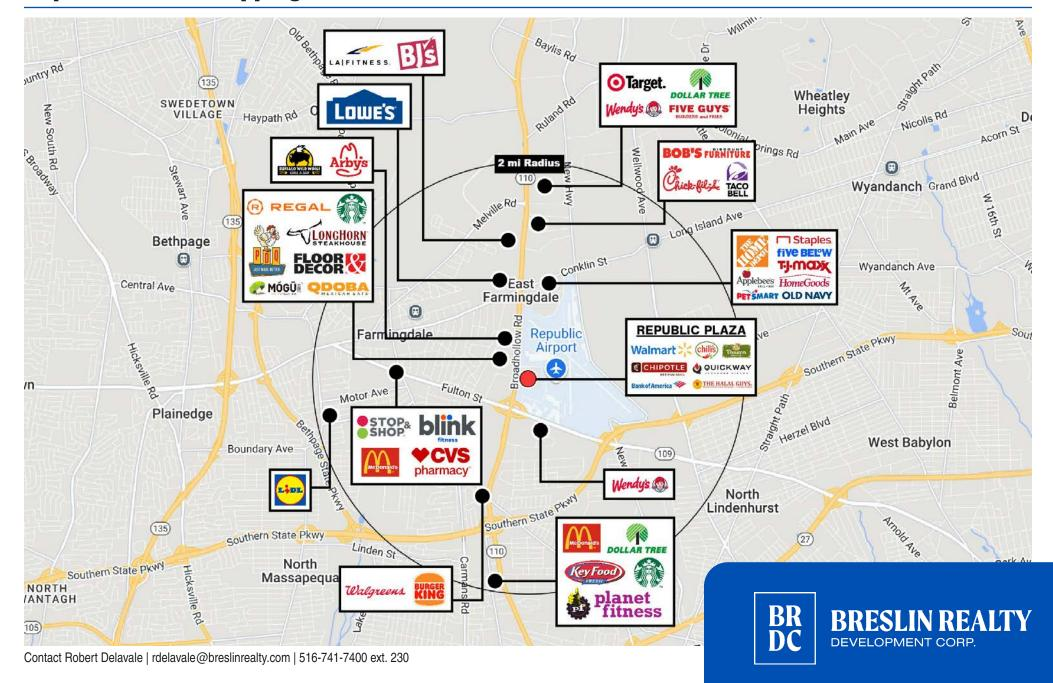




Contact Robert Delavale | rdelavale@breslinrealty.com | 516-741-7400 ext. 230

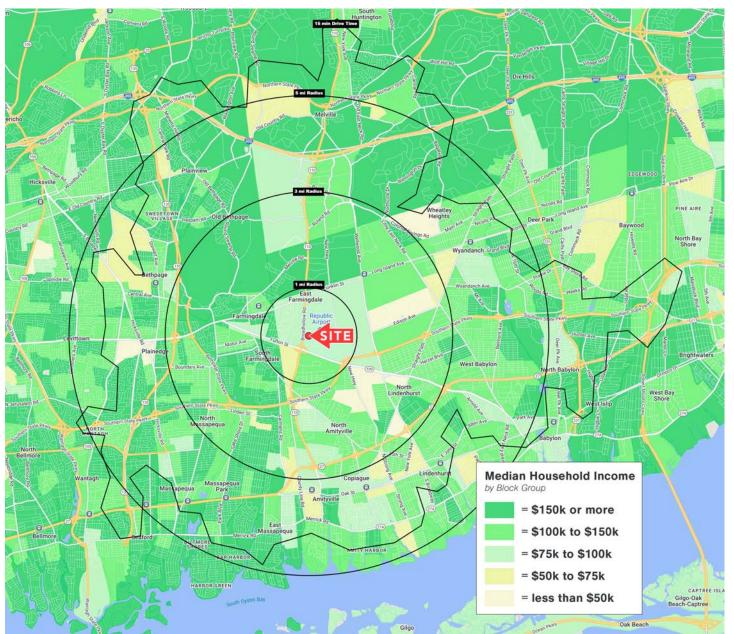
Republic Plaza Shopping Center on Route 110

www.breslinrealty.com



Republic Plaza Shopping Center on Route 110

www.breslinrealty.com



KEY DEMOS

TOTAL POPULATION

1 Mile: 7,110 3 Mile: 107,427 5 Mile: 356,366 15 Min. Drive: 358,950

HOUSEHOLDS

1 Mile: 2,557 3 Mile: 35,267 5 Mile: 120,008 15 Min. Drive: 120,772

MEDIAN H.H. INCOME

1 Mile: \$130,297 3 Mile: \$131,402 5 Mile: \$138,893 15 Min. Drive: \$140,932

TOTAL EMPLOYEES (DAYTIME POP.)

1 Mile: 13,189 3 Mile: 64,652 5 Mile: 182,855 15 Min. Drive: 191,054

BUYING POWER

1 Mile: \$333.1 Million
3 Mile: \$4.6 Billion
5 Mile: \$16.7 Billion
15 Min. Drive: \$17.0 Billion



BRESLIN REALTY
DEVELOPMENT CORP.